

A.N. Invoice Portal Create Account – Direct Suppliers

November 2019



Summary

Create your A.N. account

Convert Light account into an Enterprise account

Invoices Payment status and Remittance Advice



1. Create your A.N. account



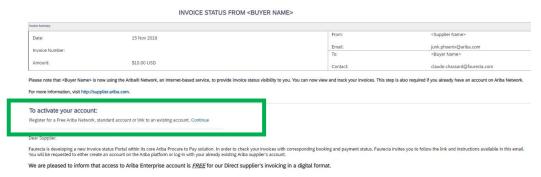
Before you start your A.N. E-Invoicing process, please complete your supplier account data by converting you Light account into an enterprise account:

A.N. ACCOUNT UPGRADE is FREE for our DIRECT Suppliers using Ariba Network
Invoice Portal!



1. Create your A.N. account

In your A.N. Invoice status email, you have a link to access A.N. account creation form



■ "Join your Customer on Ariba Network!"

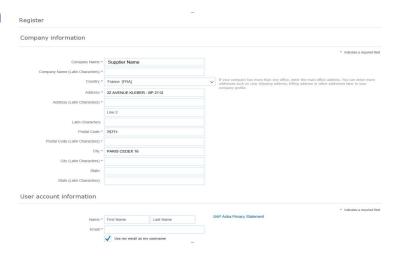


Note: If you already have an A.N. account you can Sign up your account to connect with Faurecia

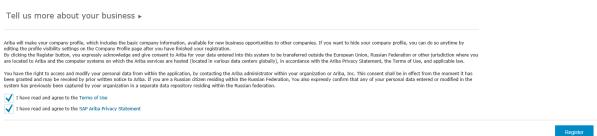


1. Create your A.N. account

Complete the registration form



Agree with terms and conditions



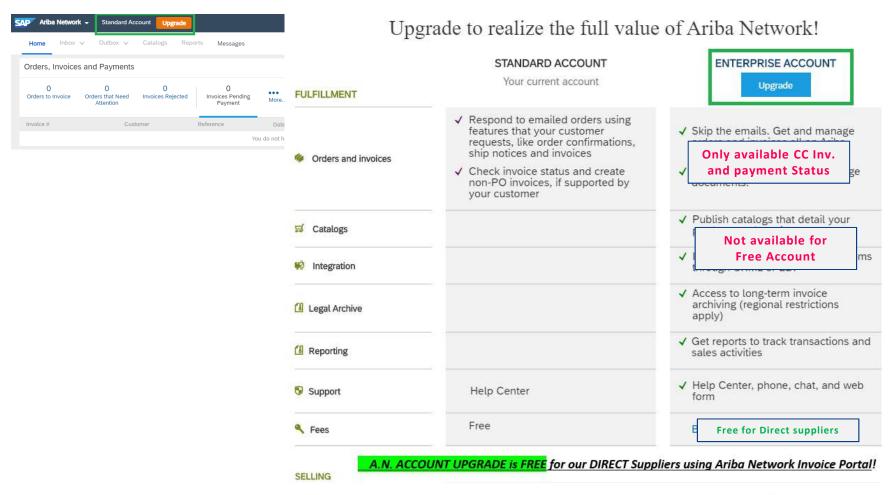
You will receive an account confirmation email to finalize the account creation

NOTE: No need to validate/approve the account



2. Convert Light account into an Enterprise account

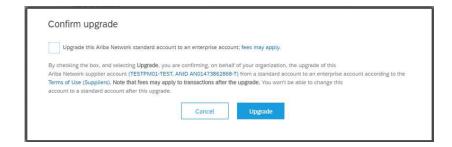
Click in the button "Upgrade":





2. Convert Light account into an Enterprise account

Confirm Upgrade



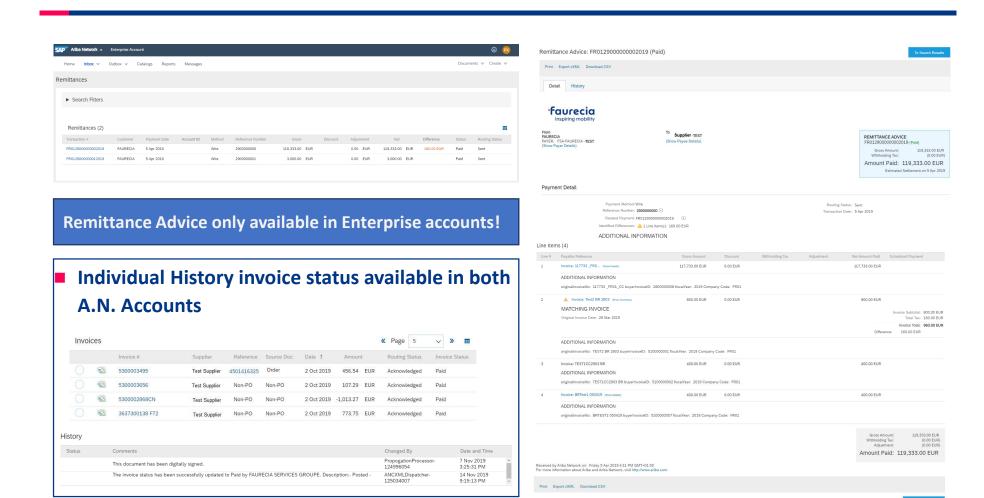
<u>Note</u>: Free Enterprise account will provide access to A.N. Carbon Copy (C.C.) Invoice Portal and Invoice Payment information.

A.N. PO management or E-Invoicing not available!

IMPORTAN NOTE: All information about Invoices status and <u>Payment Status</u> will be available exclusively in Ariba Network invoice portal!



3. Invoices Payment status and Remittance Advice



IMPORTAN NOTE: Payment advices will not be sent by email anymore. Supplier's must have A.N. access to follow there invoices payment status.



Let's make procurement smarter together!



For more information about Faurecia E-invoicing process, please access Faurecia website: https://www.faurecia.com/en/fournisseurs/ariba-support

Faurecia Supplier Enablement team ariba.supplier.invportal@faurecia.com